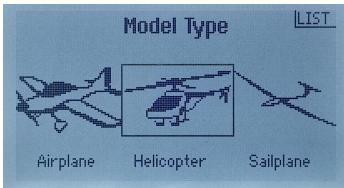
OMPHOBBY M2 Heli SPEKTRUM Parameter Setting

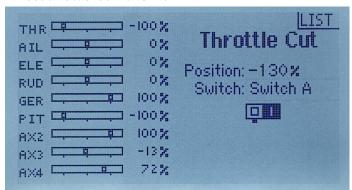
1. 1. Create a new model (remain initialized)



2. Set the category as helicopter



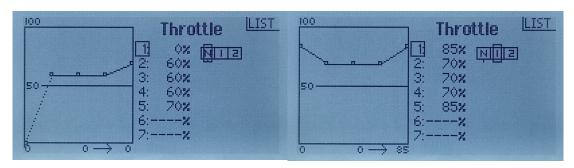
2. Set throttle lock (HOLD)

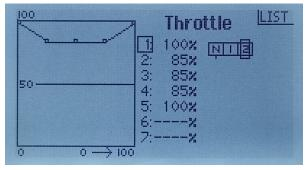


3. Set CH5 as landing gear mode, and set the switch to control attitude mode /3D manual mode switch



4. Set throttle curve Normal, IDLE 1\IDLE 2





5. Set pitch curve Normal、IDLE 1\IDLE 2

